Lesson 3: The dragon's house

1. Look and number.





- 1. Hello! I'm Puff the Dragon.
- 2. Look for the magic things in the rooms and find the treasure!
- 3. Oops! It's a bamboo leaf!
- 4. Look! A panda on a bamboo tree!
- 5. What a beautiful house!
















This is a bedroom.



That is a living room.






That is a bathroom.

This is a kitchen.





This is a panda.

That is a koala.





3. Colour the rooms and write.




a yellow kitchen

> a blue bedroom

a red living room

> a green bathroom





4. Can you find the treasure?



1	2	3	4	5	6	7	8	9	10	11	12	13	14	15	16	17	18	19	20	21	22
						и													u		

a.



e.





- a. _____(4,9,14,17,22)
- b. <u>f r e a s u r e</u> (7,20)
- c. _____ (1,18)
- d. _____(13)
- e. _____(2)
- (3)
- g. ____(11,19)
- h. ____(6,12,15)
- i. _____(8,16,21)
- j. _____(10)
- k. _____(5)













Art time!

Draw your magic bedroom in your favourite colours.



Make your own dragon.

You can find it on page 101.





Project

Aboriginal art. Complete the picture with another Australian animal.





Unit evaluation

How many stars for...?

The story





Songs and rhymes





Games / puzzles





Which are your favourite words and phrases? Write and say.